

Electronics

Miniature PCB Relay RE

- 1 pole 6 A, 1NO contact
- Sensitive coil 200 mW
- 4 kV coil-contact
- Optimized height 10,6 mm
- PCB area 200 mm2
- **■** Wash tight
- Plastic materials according to IEC60335-1 (domestic appliances)
- Versions with AgNi 0.15 and AgNi90/10 contact material: RoHS compliant (Directive 2002/95/EC) as per product date code 0352



PLC's, timers, temperature control, I/O cards, white goods



F0141-A

SCHRACK

Approvals

VDE REG.-Nr. 5063, **c 71 us** E214025 Technical data of approved types on request

Contact data	
Contact configuration	1 NO
Contact set	single contact
Type of interruption	micro disconnection
Rated current	6 A
Rated voltage / max.switching voltage AC	240/400 VAC
Maximum breaking capacity AC	1500 VA
Limiting making capacity, max 4 s, duty factor	10% 15 A
Contact material	AgCdO
	AgNi0.15 and AgNi90/10 in preparation
Mechanical endurance	>30x10 ⁶ cycles

Rated frequency of operation with / without load 6/1200 min⁻¹

Contact ratings

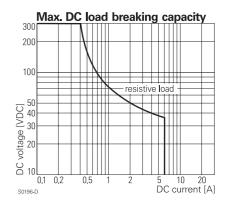
Type	Load	Cycles
RE030	6 A, 250 VAC, resistive, 70°C, 50% df, 6 min ⁻¹ , EN61810-1	1x10 ⁵
RE030	1/4 hp, 240 VAC, UL508	3x10 ⁴
RE030	B 300, UL508	

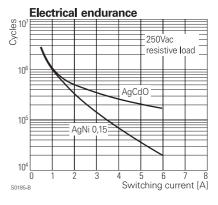
Coil data	
Rated coil voltage range DC coil	5 48 VDC
Coil power DC coil	typ. 200 mW
Operative range	2
Coil insulation system according UL1446	F

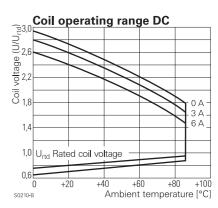
Coil versions, DC-coil

Coil	Rated	Operate	Release	Coil	Rated coil
code	voltage	voltage	voltage	resistance	power
	VDC	VDC	VDC	Ohm	mW
005	5	3.5	0.5	125±10%	200
006	6	4.2	0.6	180±10%	200
012	12	8.4	1.2	720±10%	200
024	24	16.8	2.4	2880±15%	200
048	48	33.6	4.8	11520±15%	200

All figures are given for coil without preenergization, at ambient temperature +23°C Other coil voltages on request









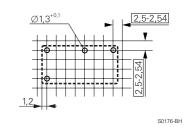


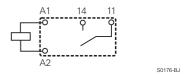
Electronics

Miniature PCB Relay RE (Continued)

Insulation	
Dielectric strength coil-contact circuit	4000 V _{rms}
open contact circuit	1000 V _{rms}
Clearance / creepage coil-contact circuit	≥ 4/4 mm
Material group of insulation parts	Illa
Tracking index of relay base	PTI 250
Insulation to IEC 60664-1	
Type of insulation coil-contact circuit	basic
open contact circuit	functional
Rated insulation voltage	250 V
Pollution degree	3
Rated voltage system	230/400 V
Overvoltage category	III

PCB layout / terminal assignment Bottom view on solder pins



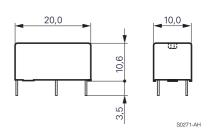


Other data RoHS - Directive 2002/95/EC

Versions with AqNi0.15 and AqNi90/10 contacts

versions with rightio. To drid rightioo, to cont	acto.
compliant as per product date code 0352	
Flammability class according to UL94	V-0
Ambient temperature range	-40 +70°C
· · · · · · · · · · · · · · · · · · ·	-40 +85°C at 4 A
Operate- / release time	5/1 ms
Bounce time NO / NC contact	1 ms
Category of protection	RTIII - wash-tight
Resistance to soldering heat wash-tight version	260°C / 5 s
Relay weight	5 g
Packaging unit	25 pcs

Dimensions





Product key	Version	Contacts	Contact material	Coil	Part number
RE030005	wash tight	1 NO contact	AgCdO	5 VDC	0-1393217-1
RE030006				6 VDC	0-1393217-2
RE030012				12 VDC	0-1393217-4
RE030024				24 VDC	0-1393217-8
RE030048				48 VDC	1-1393217-1
RE032005			AgNi 0,15	5 VDC	1-1393217-9
RE032006			gold plated	6 VDC	2-1393217-0
RE032012				12 VDC	2-1393217-2
RE032024				24 VDC	2-1393217-4
RE032048				48 VDC	2-1393217-5
RE034005			AgNi 90/10	5 VDC	
RE034006				6 VDC	
RE034012				12 VDC	
RE034024				24 VDC	
RE034048				48 VDC	