Accessories AC Current Transformer (max 30x10 mm bus-bar) Type CTD-2X

currents





Product Description

Cable/Bus-bar type current ty. Rated primary transformer with DIN-rail/bus- from 40 A to 600 A. bar and panel mounting facili-

Bus-bar type current transformer

- •0.5 class, currents from 40 to 600 A
- Integrated DIN-rail mounting holder
- Removable panel fixing clips
- 2 Bus-bar isolated fixing screws
- Double screw terminals (up to 8-wire connections)
- Sealable terminal block covers

Ordering Key CTD-2X 200 5A XXX

Model — Primary current — Secondary current — Option —

Option

XXX: none XTX: tropicalization

Optional fixing kit: CTD-kit

Type Selection

Primary current	Secondary current	
From 40 to 600A	1A	
(Refer to Range Table)	5A	

Input Specifications

Operating frequency	45 to 65 Hz		
Max. system voltage	0.72 kV		
Rated insulation level	3 kV/1 min. @ 50 Hz		
Insulation class	E (max 75°C)		
Short-time current rating I _{th} I _{dyn}	Typical 100 I_n /1 s 2.5 I_{th} The short-time thermal current I_{th} is anyway limited by the cable/ bus-bar size		
Extended current rating	120%		
Security factor (FS)	≤ 5 (Class: 0.5, 1 and 3)		

General Specifications

Standards	According to EN60044-1		
Housing	ABS, self-extinguishing: UL 94 V-0		
Mounting	DIN-rail bus-bar and panel mounting		
Standard accessories	Two terminal block screws. Two cable/bus-bar fixing screws. Two sealable terminal block covers.		
	Two panel mounting fixing clips. Two plastic caps for cable/bus-bar fixing screws.		
Optional accessories	Extended fixing kit: CTD-kit Two panel mounting fixing clips. Six cable/bus-bar fixing screws.		

	Six plastic caps for cable/bus-bar fixing screws.		
Special features	1 A secondary current, Tropicalization		
Working temperature	-25°C to +60°C (-13°F to 140°F) (R.H. < 90% non condensing @ 40°C)		
Storage temperature	-30°C to +70°C (-22°F to 158°F) (R.H. < 90% non condensing @ 40°C)		
Approvals	CE, cUrus and CSA		
Connection Cable cross section area	Screw type From 1.5 to 6 mm ² Min/Max screws tightening torque relevant to terminal block screws: From 1 to 2 Nm Max screws tightening torque relevant to the cable/bus-bar fixing screws: 0,3 Nm		
Protection degree	IP00 IP20 (with sealable terminal block covers + wire terminals)		
Cable diameter	Max. 24 mm		
Bus-bar size Horizontal Vertical	Max. 32x5; 30x10; 25x20 mm Max. 25x12 mm		
Weight From 350 to 500 g			

Output Specifications

Rated secondary current

5 A or 1 A

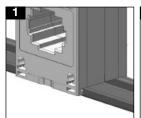


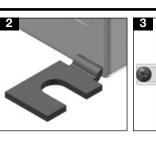
Range Table

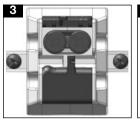
Model CTD-2X from 40A to 125A				
Primary Current	Burden (VA)			
Α	CL 0.5	CL 1	CL 3	
40 (@60°C/140°F)			1.25	
50 (@60°C/140°F)			1.5	
60 (@60°C/140°F)			2	
70 (@60°C/140°F)			2.5	
75 (@60°C/140°F)		1.75	2.5	
80 (@60°C/140°F)		2	2.75	
100 (@60°C/140°F)		2.5	3	
120 (@60°C/140°F)		2.75	3.75	
125 (@60°C/140°F)	2	2.75	3.75	

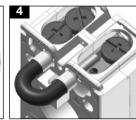
Model CTD-2X from 150A to 600A				
Burden (VA)				
CL 0.5	CL 1	CL 3		
3	4	5		
3	4	5		
4	5	6.5		
5.5	7	8		
7	8.5	9.5		
12	13.5	14.5		
14	15.5	16.5		
17.5	19	20		
	E CL 0.5 3 3 4 5.5 7 12 14	Burden (VA CL 0.5 CL 1 3 4 3 4 4 5 5.5 7 7 8.5 12 13.5 14 15.5		

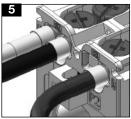
Benefits

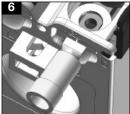


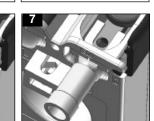


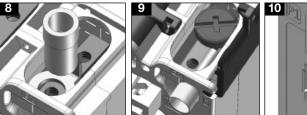


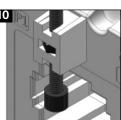




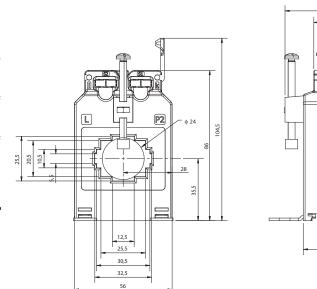


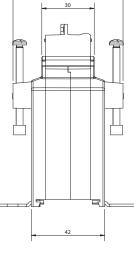






Dimensions (mm)





• Easy and quick mounting either on a panel or on a DIN-rail (see figure 1-2).

- Protection of screw terminals using specific sealable covers to assure always the best safety (see figure 3).
- Bridging of current transformer output without changing the connection of the secondary, so to avoid any output overvoltage during either the maintenance or the installation procedure (see figure 4).
- Easy output and earth connection (see fig. 5).
- Screw terminals compatible with any kind of wire terminals (see figure 6-7-8-9).
- Multiple screws provided with isolation cap screws to grant a strong and reliable fixing of the current transformer to the bus-bar (see figure 10).

Wiring Diagram

