



Power Relay RM 8

- 2 pole 25 A, 2 CO contacts
- **■** DC- or AC-coil
- **■** Mechanical indicator
- Push-to-test-button
- **■** Chassis- or DIN-rail mount
- Versions with AgNi90/10 contact material: RoHS compliant (Directive 2002/95/EC)

Applications

Cleaning equipment, heating and cooling equipment



F0165-A

SCHRACK

Approvals

REG.-Nr. 40003144, **c 71 us** E214025

Technical data of approved types on request

Contact data	RM8
Contact configuration	2 CO contacts
Contact set	single contact
Type of interruption	micro disconnection
Rated current	25 A
Rated voltage / max.switching voltage AC	400 VAC
Maximum breaking capacity AC	6000 VA
Limiting making capacity, max 20 ms	60 A
Contact material	AgNi90/10, AgCdO
Mechanical endurance	10x10 ⁶ cycles
Rated frequency of operation with / without load	16/100 min ⁻¹

Contact ratings

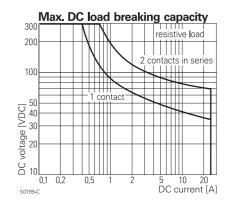
Contac	i iddiigs	
Туре	Load	Cycles
RM80	25 A, 415 VAC, 70°C, UL	10x10 ³
RM80	25 A, 250 VAC, cosφ=1, 35°C, VDE	10x10 ³
RM80	25 A, 240 VAC, 1-phase, per pole, general purpose, UL	6x10 ³

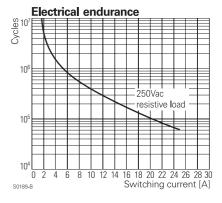
Coil data	
Rated coil voltage range DC coil	6220 VDC
AC coil	6400 VAC
Coil power DC coil	1.2 W
AC coil	2.8 VA

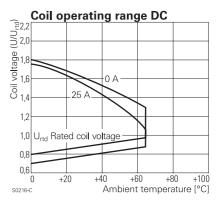
Coil versions, DC-coil

		Rated	Operate	Release	Coil	Rated coil
PD*	LED+	voltage	voltage	voltage	resistance	power
	PD*	VDC	VDC	VDC	Ohm	W
0A6	LA6	6	4.5	0.6	32±10%	1.1
0B2	LB2	12	9.0	1.2	110±10%	1.3
0C4	LC4	24	18.0	2.4	475±10%	1.2
0E8	LE8	48	36.0	4.8	2000±10%	1.2
0G0	LG0	60	45.0	6.0	2850±10%	1.3
1B0	MB0	110	82.5	11.0	10000±12%	1.2
2C1	NC1	220	165.0	22.0	40000±15%	1.2
	0A6 0B2 0C4 0E8 0G0 1B0	PD* 0A6 LA6 0B2 LB2 0C4 LC4 0E8 LE8 0G0 LG0 1B0 MB0	PD* LED+ voltage PD* VDC 0A6 LA6 6 0B2 LB2 12 0C4 LC4 24 0E8 LE8 48 0G0 LG0 60 1B0 MB0 110	PD* LED+ voltage VDC PD* VDC 0A6 LA6 6 4.5 0B2 LB2 12 9.0 0C4 LC4 24 18.0 0E8 LE8 48 36.0 0G0 LG0 60 45.0 1B0 MB0 110 82.5	PD* LED+ PD* voltage VDC voltage VDC voltage VDC 0A6 LA6 6 4.5 0.6 0B2 LB2 12 9.0 1.2 0C4 LC4 24 18.0 2.4 0E8 LE8 48 36.0 4.8 0G0 LG0 60 45.0 6.0 1B0 MB0 110 82.5 11.0	PD* LED+ PD* voltage VDC voltage VDC voltage VDC resistance Ohm 0A6 LA6 6 4.5 0.6 32±10% 0B2 LB2 12 9.0 1.2 110±10% 0C4 LC4 24 18.0 2.4 475±10% 0E8 LE8 48 36.0 4.8 2000±10% 0G0 LG0 60 45.0 6.0 2850±10% 1B0 MB0 110 82.5 11.0 10000±12%

All figures are given for coil without preenergization, at ambient temperature +23°C *) Protection diode PD; standard polarity: +A1 / -A2













Power Relay RM 8 (Continued)

Coil versions, AC-coil 50/60 Hz

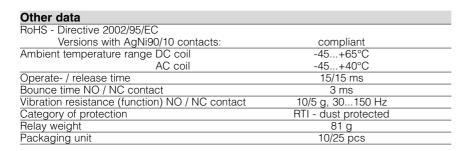
	,					
Coil		Rated	Operate	Release	Coil	Rated coil
code	LED	voltage	voltage	voltage	resistance	power
			50/60Hz	50/60Hz		50/60Hz
		VAC	VAC	VAC	Ohm	VA
506	R06	6	4.8	2.4	4.7±10%	2.86/2.36
512	R12	12	9.6	4.8	19.5±10%	2.71/2.27
524	R24	24	19.2	9.6	80±10%	2.62/2.00
548	R48	48	38.4	19.2	320±10%	2.60/2.17
560	R60	60	48.0	24.0	500±10%	2.62/2.20
615	S15	115	92.0	46.0	1850±10%	2.65/2.22
730	T30	230	184.0	92.0	7500±10%	2.69/2.26
900	V00	400	320.0	160.0	23500±15%	2.61/2.20
All figures are given for sell without propagation, at ambient temperature, 2000						

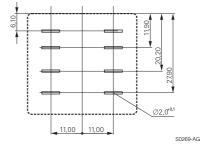
All figures are given for coil without preenergization, at ambient temperature +23°C

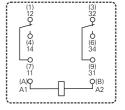
Insulation	
Dielectric strength coil-contact circuit	2500 V _{rms}
open contact circuit	1500 V _{rms}
adjacent contact circuits	4000 V _{rms}
Clearance / creepage coil-contact circuit	≥ 4/14.9 mm
adjacent contact circuits	≥ 15.3/15.3 mm
Material group of insulation parts	≥ IIIa
Insulation to IEC 60664-1	
Type of insulation coil-contact circuit	basic
open contact circuit	functional
adjacent contact circuits	basic
Rated insulation voltage	250 V
Pollution degree	3
Rated voltage system	240/400 V
Overvoltage category	III

Terminal assignment

Bottom view







S0269-AD



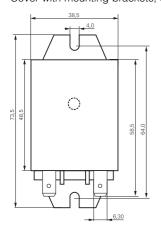


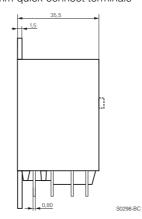
Electronics

Power Relay RM 8 (Continued)

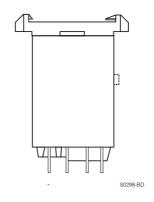
Dimensions

Cover with mounting brackets, 6.3 mm quick connect terminals





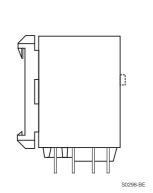
Cover with DIN-snap-on attachement horizontal vertical



R

M

8



Product key

Туре Contact configuration

2 CO contacts, 25 A

Version

- 0
- AgCdO, without test button AgNi 90/10, without test button 2
- AgCdO, with test button AgNi 90/10, with test button

Enclosure

- 5 cover with mounting brackets, 6.3 mm quick connect terminals
- 8 cover with DIN-snap-on attachment, horizontal, 6.3 mm quick connect terminals
- cover with DIN-snap-on attachment, vertical, 6.3 mm quick connect terminals

Coil

Coil code: please refer to coil versions table, preferred types in bold print

Product key	Contacts	Version	Enclosure	Coil	Coil	Part number
RM805024	2 CO contacts	without	mounting brackets	DC-coil	24 VDC	2-1393844-7
RM805524	25 A	test button	quick c. 6.3 mm	AC-coil	24 VAC	2-1393147-9
RM805615			,		115 VAC	3-1393147-1
RM805730					230 VAC	3-1393147-3
RM808024			DIN-snap-on	DC-coil	24 VDC	2-1393844-9
RM808524			horizontal	AC-coil	24 VAC	3-1393147-7
RM808730					230 VAC	5-1393149-7
RM809024			DIN-snap-on	DC-coil	24 VDC	5-1393149-8
RM809615			vertical	AC-coil	115 VAC	3-1393147-8
RM809730					230 VAC	3-1393147-9
RM835024		with	mounting brackets	DC-coil	24 VDC	4-1393147-1
RM835524		test button	quick c. 6.3 mm	AC-coil	24 VAC	4-1393147-3
RM835615					115 VAC	4-1393147-4
RM835730					230 VAC	4-1393147-6
RM838024			DIN-snap-on	DC-coil	24 VDC	4-1393147-8
RM838524			horizontal	AC-coil	24 VAC	5-1393147-0
RM838730					230 VAC	5-1393147-1
RM839024			DIN-snap-on	DC-coil	24 VDC	5-1393147-4
RM839524			vertical	AC-coil	24 VAC	5-1393147-5
RM839730					230 VAC	5-1393147-6