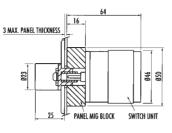
## **Rotary Key Switch Panel Mounted**





A panel mounted 4 pole, 20 Amp rotary key switch to be used for the electrical isolation of machinery to enable safe access. Key trapped/switch on, key free/switch off with 2 N/O + 2 N/C contacts. Featuring all stainless steel interlocking and coded parts, including coded barrel & internal components. High visibility traffalite label. Available in six different key code options A to F. Other key code options can be supplied upon request.

Uninterrupted current 20 Amp 690 volts Operational voltage >100,000 Electrical operations

Stainless steel, weather proof Dust cap

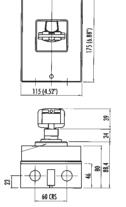
UL, CSA, TUV, BG Approvals

Please order keys separately.

			Unit Price		
Stock No.	Manf Ref'	Type	1-4	5-9	10-24
1912668	RPSE11	Α	89.90	87.20	84.51
1912671	RPSE11	В	89.90	87.20	84.51
1912674	RPSE11	С	89.90	87.20	84.51
1912677	RPSE11	D	89.90	87.20	84.51
1912680	RPSE11	E	89.90	87.20	84.51
1912686	RPSE11	F	89.90	87.20	84.51

## **Rotary Key Switch Box Mounted**





A 4 pole, 20 Amp rotary key switch in a IP65 enclosure to be used for the electrical isolation of machinery to enable safe access. Key trapped/switch on, key free/switch off with 2 N/O + 2 N/C contacts. Featuring all stainless steel interlocking and coded parts, including coded barrel & internal components. High visibility traffalite label. Available in six different key code options A to F.

Uninterrupted current 20 Amp 690 volts Operational voltage Electrical operations >100,000 IP Rating IP65

Dust cap Stainless steel, weather proof

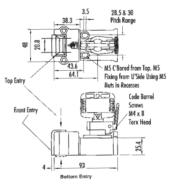
UL, CSA, TUV, BG Approvals

Please order keys separately.

	, ,	,	Unit Price		
Stock No.	Manf Ref'	Туре	1-4	5-9	10-24
1912689	RKSE11	Α	136.90	132.79	128.69
1912692	RKSE11	В	136.90	132.79	128.69
1912695	RKSE11	C	136.90	132.79	128.69
1912698	RKSE11	D	136.90	132.79	128.69
1912701	RKSE11	E	136.90	132.79	128.69
1912704	RKSE11	F	136.90	132.79	128.69

## 'Slamlock' Single Key





Slamlock single key is an access interlock which traps the actuator until insertion and rotation of the key. Featuring all stainless steel interlocking and coded parts, including coded barrel & internal components. Suitable for partial body access. Available in six different key code options A to F. Other key code options can be supplied upon request.

Stainless steel, weather proof

Fixings 2 x M6 Dimensions 97 x 48 x 93mm BG, UL pending Approvals

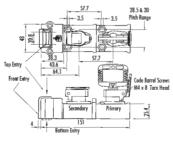
Can be supplied with a flexible actuator, please enquire.

Please order keys separately.

			Unit Price
Stock No.	Manf Ref'	Type	1-4 5-9 10-24
1912707	SSLE10	Α	116.10 112.62 109.13
1912710	SSLE10	В	116.10 112.62 109.13
1912713	SSLE10	С	116.10 112.62 109.13
1912716	SSLE10	D	116.10 112.62 109.13
1912719	SSLE10	E	116.10 112.62 109.13
1912722	SSLE10	F	116.10 112.62 109.13

## 'Slamlock' Dual Key





Slamlock dual key is an access interlock which traps the actuator until insertion and rotation of the key. Featuring all stainless steel interlocking and coded parts, including coded barrel & internal components. Suitable for full body access with one key in/one key out, enabling operator to use secondary key as a personnel key, to avoid being locked in. Other key code options can be supplied upon request.

Dust cap Stainless steel, weather proof

Fixings 2 x M6 Dimensions 97 x 48 x 93mm

Approvals BG, UL pending

Can be supplied with a flexible actuator, please enquire. Supplied with one trapped primary key, included in price Please order secondary key separately.

			Unit Price		
Stock No.	Manf Ref'	Туре	1-4	5-9	10-24
1912755	DSLE10	(A) IN (B) OUT	244.50	237.17	229.83
1912758	DSLE10	(B) IN (C) OUT	244.50	237.17	229.83